

LeveLine

Not enough? Then use external 6-24v power supply from

batteries or solar panel

Self contained water level and temperature logger with replaceable battery

The LeveLine is a self-contained data-logging device that records water level and temperature continuously during its deployment. It features a highly accurate pressure sensor and a temperature thermistor, which are powered for up to 10 years by an internal 3.6V lithium battery.

Discover LeveLine

SDI-12 / Modbus direct output

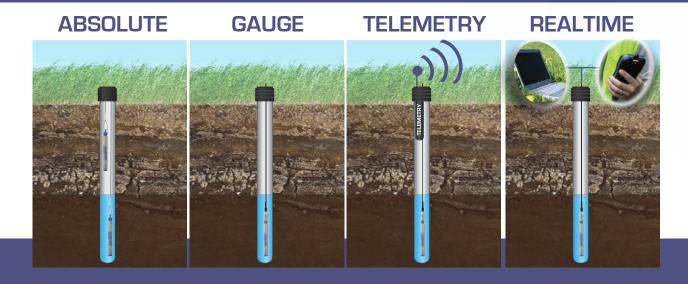
QuickDeploy Key to start logger GPS LeveLine Meter connection



Capture the water level data as quickly as 10 times per second and store up to 500,000 data records on the instrument's built-in memory. All this technology is neatly sealed within a small, corrosion resistant, titanium housing (22 x 186mm) that can be deployed to measure either absolute pressure (ABS, non vented) or gauge pressure (GAUGE, vented) to depths of up to 100m.

See back pages for Sensor Specifications

LeveLine Deployment Examples



LeveLine-Mini

Water level and temperature SDI-12 sensor

LeveLine-Mini

This mini water level and temperature sensor is also 22mm diameter and is made from the same corrosion resistant titanium as the larger LeveLine.

It outputs directly in SDI-12 or Modbus (RS-485) meaning you can connect it to any SDI-12 ready logging device as well as our AquaTelemetry system. It has no internal power or memory, it's simply a sensor that will send data to your chosen logging device.

The LeveLine-Mini is available as either gauge or absolute versions.

LeveLine-Mini Features:

- Corrosion resistant titanium body
- Features a Delrin nose cone
- Uses the same Piezoresistive pressure sensor found in the LeveLine for highest accuracy
- Impressive accuracy of 0.05% FS
- · Various cable lengths available to suit every deployment
- SDI-12 / Modbus output as standard
- Sensors come with a 2 year warranty



LeveLine & LeveLine-Mini

Mechanical

Specification

| | LeveLine (Gauge & Abs) | LeveLine-Mini |
|----------------------|--------------------------------|--------------------------------|
| Dimensions (L x Dia) | 186 x 22mm | 87 x 22mm |
| Material | Titanium | Titanium |
| Memory and battery | Yes | No |
| Output options | SDI-12, Modbus, Proprietary | SDI-12, Modbus, Proprietary |

LeveLine Accessories

Accessories designed to make your monitoring project simpler

GPS LeveLine Meter

Embed the LeveLine's GPS Coordinates using the GPS LeveLine Meter The hand-held GPS LeveLine Meter takes the features of the QuickDeploy key and builds on them:

- Embed the GPS coordinates in the LeveLine's memory as it is deployed, so that it appears as part of the dataset upon retrieval
- Download data from multiple LeveLine loggers
- Full on-site logger set up, data retrieval / storage
- Make deployment changes in the field
- View live level data; ideal for pumping situations
- Measure barometric air pressure and add a salinity value for auto compensation





See exactly where the LeveLine logger came from, in Google Earth with the completely unique GPS embedding feature

- View live level, conductivity, salinity and temperature when used with a LeveLine-CTD
- Caibrate the conductivity using a custom calibration value when used with a LeveLine-CTD

There are various other accessories available for the LeveLine such as desiccant housings for use with vented cables and special cable adapters allowing direct connection to telemetry devices

AQUAREAD

QuickDeploy Key

Simply plug the QuickDeploy key into the logger's connector as the unit is deployed to:

- **Zero the depth sensor to measure absolute depth from the start**No need for any data correction during the analysis stages after the deployment saving you time and simplifying the analysis process
- Initiate your pre-programmed logging scheme at the exact instant of deployment and check the battery and memory levels are ok

Use the LED indicator as a final sanity check for both battery and memory it could save you from a costly failed deployment

LeveLine-EWS

Early flood warning system for the whole community, utilising simple SMS messaging

The LeveLine-EWS system is an automated alert system that will notify you of rising water levels any time of the day or night via SMS, giving you vital time to safeguard any assets that may be at risk from flooding



LeveLine-EWS deployed along a shallow riverside

LeveLine-EWS

This cost effective and extremely simple system requires no regular maintenance and no annual subscriptions. The water level sensor measures changes in water level and temperature and the telemetry device will send SMS alerts to up to 50 phone mobile numbers when pre-set alert levels are reached.

You can also send the device an SMS message requesting the current level or configuration settings and receive a reply straight away, meaning you can check the level at any time of the day or night for added peace of mind.



EWS Features

- System consists of the AquaTelemetry unit and the small LeveLine-Mini, suspended on a 10m rugged cable.
- Water level measurements are logged at regular intervals, datasets sent via email once a day
- The AquaTelemetry system is held securely to the mounting point using a metal bracket - the system is tamper proof.
- Aquaread offer an installation and set up service that includes all fixings and tubing, to ensure the systems is set up effectively.
- Full training can be provided to key contacts allowing them to maintain the system and to add new contacts for alerts etc.

LeveLine-CTD

Water level and temperature logger that incorporates a 4 ring conductivity sensor

One of the questions raised when monitoring water level is, "what is causing the changes that I am recording?" Monitoring the conductivity can give an indication of the source of the water causing the water level to change. This is particularly useful in salt water intrusion studies in coastal regions.



LeveLine-CTD with nose cone fitted

LeveLine-CTD

The LeveLine-CTD incorporates our tried and tested 4 ring conductivity sensor under the extended nose cone. It includes many of the great features of the original LeveLine such as the titanium body, huge 500,000 data point memory and an internal lithium battery. The built-in conductivity sensor allows the device to calculate salinity automatically.



Highly accurate pressure and temperature sensors Various depth ratings available up to 100m



Corrosion Resistant Rugged titanium body for corrosion resistance

4 Ring stainless steel conductivity Measures conductivity which can be output as either

leasures conductivity which can be output as either absolute, corrected to 20°C or corrected to 25°C. Also calculates salinity value Extended nose cone

Nose cone offers protection and is an integral part of the conductivity sensor

The LeveLine-CTD is available in both absolute and gauge versions depending on your requirements. In addition to the conductivity measurement, the device also calculates the water's salinity in real time.

The conductivity sensor on the device requires occasional calibration, this can be performed within the LeveLink software or by using the GPS LeveLine Meter. Choose your own single point concentration for calibration, its quick and simple.

LeveLine-Mini-CTD

Water level, temperature, conductivity and salinity SDI-12 sensor

LeveLine-Mini-CTD



The LeveLine-Mini-CTD adds conductivity and salinity measurements to the small SDI-12 ready sensor. Like the standard LeveLine-Mini, the CTD version is housed in a titanium body making it suitable for deployment in both fresh and salt waters. It also features the same titanium connector as the larger LeveLine loggers. The connector allows the unit to be connected to your PC or to the GPS LeveLine Meter to calibrate the conductivity sensor.

The LeveLine-Mini-CTD is available in both absolute and gauge versions. If your chosen datalogger / telemetry device includes a built-in air pressure sensor, we recommend the absolute version as the logging device can utilise the air pressure reading for compensation. If an air pressure sensor is unavailable then the gauge version is best suited for telemetric logging.

Gauge sensors require vented cables and desiccant cartridges to remove any moisture from the vent to prevent blocking and inaccurate compensation.

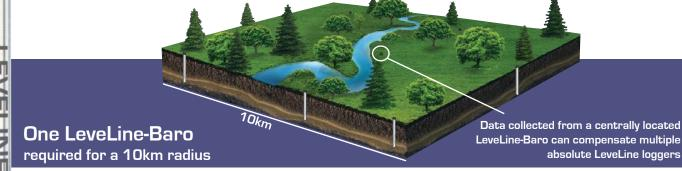
| LeveLine-CTD & LeveLine-Mini-CTD | | LeveLine-CTD | LeveLine-Mini-CTD |
|----------------------------------|----------------------|--------------------------------|--------------------------------|
| Mechanical | Dimensions (L x Dia) | 260 x 22 mm | 146 x 22mm |
| Specification | Material | Titanium | Titanium |
| Opcomoduci | Memory and battery | Yes | No |
| | Output options | SDI-12, Modbus, Proprietary | SDI-12, Modbus, Proprietary |

LeveLine-Baro & LeveLink

Barometric compensation can be applied within the LeveLink PC application

LeveLine-Baro

The LeveLine-Baro is used to capture changes in barometric air pressure that can be used to compensate measurements collected from multiple absolute LeveLine loggers to give highly accurate level data.

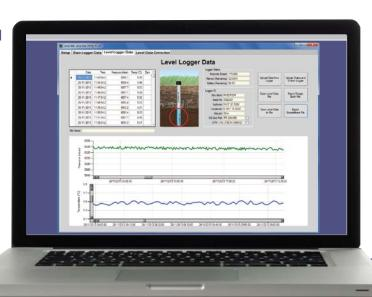


LeveLink PC Application

The LeveLink PC application is used to both set up the logging regime and to analyse data post deployment. A LeveLine-PC-KIT is required for connection to your PC.

LeveLink Features

- Set up the logging regime including location ID, logging frequency, start date and duration
- Import and display data from a LeveLine, LeveLine-CTD or GPS LeveLine Meter
- Import and display data from a LeveLine-Baro
- Various compensation options including baro and salinity
- Calibrate the conductivity sensor on the LeveLine-CTD
- Export data as Google Earth file where GPS data is available
- Export data as a spreadsheet for manipulation
- Store and save data sets to your PC



Specifications

| | | LEVELINE (Abs & Gauge) | LEVELINE - BARO | LEVELINE- MINI | |
|-----------------------|---------------------------------------|--|--|---|--|
| General | Temperature ranges (non freezing) | Operational: -20-80° C (-4-176° F) Storage: -40-80° C (-40-176° F) Compensated: -20-80° C (-4-176° F) | Operational: -20-80° C (-4-176° F) Storage: -40-80° C (-40-176° F) Compensated: -20-80° C (-4-176° F) | Operational: -20-80° C (-4-176° F) Storage: -40-80° C (-40-176° F) Compensated: -20-80° C (-4-176° F) | |
| | Diameter | 22mm (0.866 in) | 22mm (0.866 in) | 22mm (0.866 in) | |
| | Length | 186mm (7.32 in) | 186mm (7.32 in) | 87mm (3.43 in) | |
| | Weight | 150g (5.3oz) | 160g (5.6oz) | 120g (4.2oz) | |
| | Materials | Titanium body, Delrin nose cone | Titanium body, Delrin nose cone | Titanium body, Delrin nose cone | |
| | Output options | Modbus/RS485, SDI-12, Aquaread proprietary | Modbus/RS485, SDI-12, Aquaread proprietary | Modbus/RS485, SDI-12, Aquaread proprietary | |
| | Battery type & life | 3.6V lithium; up to 10 years (see note 1) | 3.6V lithium; up to 10 years (see note 1) | N/A | |
| | External power | 6 - 24 VDC | 6 - 24 VDC | 6 - 24 VDC | |
| | | | | | |
| | Size | 8.0 MB | 2.0 MB | N/A | |
| | Data Records | 500,000 | 150,000 | N/A | |
| Memory | Log types | Linear, Event & User-Selectable Schedule with Future Start, Future Stop, Deploy Start and Real Time View | Linear, Event & User-Selectable Schedule with Future Start, Future Stop, Deploy Start and Real Time View | N/A | |
| | Fastest logging rate & Modbus rate | 10 per second | 1 per minute (logging) 5 per second (Modbus) | 10 per second (Modbus Rate) | |
| | Fastest SDI-12 output rate | 1 per second | 1 per second | 1 per second | |
| | Real-time clock | Accurate to 1 second/24-hr period (± 6 minutes/year) | Accurate to 1 second/24-hr period (± 6 minutes/year) | N/A | |
| | Type / Material | Piezoresistive; ceramic | Piezoresistive; ceramic | Piezoresistive; ceramic | |
| | Range (Absolute) | 10.0m (32.8 ft) 20.0m (65.6 ft) 50.0m (164 ft), 100m (326 ft) | 0 to 16.7 psi; 0 to 1.15 bar | 10.0m (32.8 ft) 20.0m (65.6 ft) 50.0m (164 ft), 100m (326 ft) | |
| Sensor | Range (Gauge) | 10.0m (32.8 ft) 20.0m (65.6 ft) 50.0m (164 ft), 100m (326 ft) | N/A | 10.0m (32.8 ft) 20.0m (65.6 ft) 50.0m (164 ft), 100m (326 ft) | |
| Pressure 9 | Maximum pressure | Max 2x range, Burst 2.5x range | Max 2x range, Burst 2.5x range | Max 2x range, Burst 2.5x range | |
| | Accuracy @ 15° C (see note 2) | ±0.05% FS | ±0.1% FS | ±0.05% FS | |
| ā | Accuracy (FS) (see note 3) | ±0.1% FS | ±0.2% FS | ±0.1% FS | |
| | Resolution | 0.002% FS or 1mm whichever is greater | 0.1mb | 0.002% FS or 1mm whichever is greater | |
| | Units of measure | Pressure: mbar (psi, kPa, bar, mmHg, inHg, cmH2O, inH2O, Level: in, ft, mm, cm and m available in LeveLink) | Pressure: mbar (psi, kPa, bar, mbar, mmHg, inHg, cmH2O and inH2O available in LeveLink) | Pressure: mbar (psi, kPa, bar, mmHg, inHg, cmH2O, inH2O, Level: in, ft, mm, cm and m available in LeveLink) | |
| Temperature Sensor | Accuracy Resolution | ±0.1° C 0.01° C | ±0.1° C 0.01° C | ±0.1° C 0.01° C | |
| | Output Units | Celsius (fahrenheit available in LeveLink) | Celsius (fahrenheit available in LeveLink) | Celsius (fahrenheit available in LeveLink | |
| | | | | | |

Notes: 1] Dependent on logging rate. 2] Across factory-calibrated pressure range at a constant temperature. 3] Across factory-calibrated pressure and temperature ranges

Specifications

| | | LeveLine-CTD | LeveLine-Mini-CTD | |
|-----------------------|---------------------------------------|--|--|--|
| | Temperature ranges | Operational: -20-80° C (-4-176° F) Storage: -40-80° C (-40-176° F) Compensated: -20-80° C (-4-176° F) | Operational: -20-80° C (-4-176° F) Storage: -40-80° C (-40-176° F) Compensated: -20-80° C (-4-176° F) | |
| | Diameter | 22mm | 22mm | |
| Α̈́ | Length | 260mm | 146mm | |
| GENERAL | Weight | 250g | 210g | |
| 핑 | Materials | Titanium body, Delrin nose cone | Titanium body, Delrin nose cone | |
| | Output options | Modbus/RS485, SDI-12, Aquaread proprietary | Modbus/RS485, SDI-12, Aquaread proprietary | |
| | Battery type & life | 3.6V lithium; up to 10 years (see note 1) | N/A | |
| | External power | 6 - 24 VDC | 6 - 24 VDC | |
| | C: | COMP | NI/A | |
| | Size Data records | 8.0 MB 500,000 | N/A N/A | |
| | Log types | Linear, Event & User-Selectable Schedule with Future Start, Future Stop, Deploy Start and Real Time View | N/A | |
| MEMORY | Fastest logging rate & Modbus rate | 1 per second | 1 per second | |
| 2 | Fastest SDI-12 output rate | 1 per second | 1 per second | |
| | Real-time clock | Accurate to 1 second/24-hr period (± 6 minutes/year) | N/A | |
| | Type / Material | Piezoresistive; ceramic | Piezoresistive; ceramic | |
| | Range (Gauge & Absolute) | 10.0M (32.8 ft) 50.0M (164 ft), 20.0M (65.6 ft), 100M (326 ft) | 10.0M (32.8 ft) 50.0M (164 ft), 20.0M (65.6 ft), 100M (326 ft) | |
| E E | Maximum pressure | Max 2x range, Burst 2.5x range | Max 2x range, Burst 2.5x range | |
| SENSOR | Accuracy @ 15° C (note 2) | ±0.05% FS | ±0.05% FS | |
| 0, | Accuracy (FS) (note 3) | ±0.1% FS | ±0.1% FS | |
| | Resolution Units of measure | 0.002% FS or 1mm whichever is greater Pressure: mbar (psi, kPa, bar, mbar, mmHg, inHg, cmH20, inH20, Level: in, ft, mm, cm and m available in LeveLink | 0.002% FS or 1mm whichever is greater Pressure: mbar (psi, kPa, bar, mbar, mmHg, inHg, cmH20, inH20, Level: in, ft, mm, cm and m available in LeveLink | |
| cal | Range | 0 - 200mS/cm (0 - 200,000µS/cm) | 0 - 200mS/cm (0 - 200,000µS/cm) | |
| Electric | Resolution | 1μS | 1µS | |
| Electri | Accuracy | ± 1% reading or ±1µS whichever is greater (see note 5) | ± 1% reading or ±1μS whichever is greater (see note 5) | |
| > | Range | 0 - 70 PSU / 0 - 70 ppt (g/Kg) | 0 - 70 PSU / 0 - 70 ppt (g/Kg) | |
| Salinity [note 4] | Resolution | 0.01PSU / 0.01 ppt | 0.01PSU / 0.01 ppt | |
| Sal | Accuracy | ±1% reading or ± 0.1 unit if greater | ±1% reading or ± 0.1 unit if greater | |
| rature Sor | Accuracy & resolution | ±0.1° C; 0.01° C | ±0.1° C; 0.01° C | |
| Temperature sensor | Units of measure | Celsius (fahrenheit available in LeveLink) | Celsius (fahrenheit available in LeveLink) | |
| Warranty | Standard | 2 years | 2 years | |
| War | Extended | Options Available | Options Available | |

A little space for your notes

Jot down the products you are interested in and give us a call to discuss your requirements on +44 (0) 1843 600 030

















ISO 14001 Environmental Management

FS621752

EMS621753

Aquaread® - Community Trade Mark Registration No. 011713815
Aquaread® - Australia Trade Mark Registration No. 1436803
LeveLine® - Community Trade Mark Registration No. 011713823
Aquaprobe® - UK Trade Mark Registration No. 00003000628
Aquameter® - UK Trade Mark Registration No. 00003000627
LoggerLink® - UK Trade Mark Registration No. 3081814
LeveLine® - Community Trade Mark Registration No. 011713823
Leveline-CTD® - Community Trade Mark Registration No. 0161873380